#### 25 Parkside Place, Parkside, CAMBRIDGE, CB1 1HQ

Dwelling type:	Top-floor flat		
Date of assessment:	23	April	2013
Date of certificate:	23	April	2013

# **Reference number:** Type of assessment: Total floor area:

8127-7434-0700-7717-7926 SAP, new dwelling 132 m<sup>2</sup>

£ 1,557

#### Use this document to:


Compare current ratings of properties to see which properties are more energy efficient

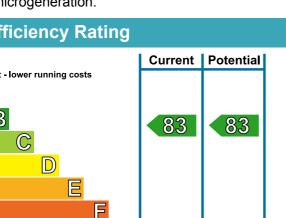
# Estimated energy costs of dwelling for 3 years:

Estimated energy costs of this home				
	Current costs	Potential costs	Potential future savings	
Lighting	£ 198 over 3 years	£ 198 over 3 years		
Heating	£ 1,131 over 3 years	£ 1,131 over 3 years	Not applicable	
Hot Water	£ 228 over 3 years	£ 228 over 3 years		
Totals	£ 1,557	£ 1,557		

These figures show how much the average household would spend in this property for heating, lighting and hot water. This excludes energy use for running appliances like TVs, computers and cookers, and any electricity generated by microgeneration.

# **Energy Efficiency Rating**







**Energy Performance Certificate** 

# Summary of this home's energy performance related features

Element	Description	Energy Efficiency
Walls	Average thermal transmittance 0.18 W/m <sup>2</sup> K	****
Roof	Average thermal transmittance 0.20 W/m <sup>2</sup> K	★★★★☆
Floor	Average thermal transmittance 0.20 W/m <sup>2</sup> K	*****
Windows	High performance glazing	*****
Main heating	Community scheme	****
Main heating controls	Charging system linked to use of community heating, programmer and TRVs	***☆
Secondary heating	None	-
Hot water	Community scheme	****
Lighting	Low energy lighting in all fixed outlets	****
Air tightness	Air permeability 5.0 m³/h.m² (assessed average)	<b>★★★★☆</b>

Thermal transmittance is a measure of the rate of heat loss through a building element; the lower the value the better the energy performance.

Air permeability is a measure of the air tightness of a building; the lower the value the better the air tightness.

Current primary energy use per square metre of floor area: 41 kWh/m<sup>2</sup> per year

# Low and zero carbon energy sources

Low and zero carbon energy sources are sources of energy that release either very little or no carbon dioxide into the atmosphere when they are used. Installing these sources may help reduce energy bills as well as cutting carbon. The following low or zero carbon energy sources are provided for this home:

Combined heat and power

#### **Recommendations**

None.

# 25 Parkside Place, Parkside, CAMBRIDGE, CB1 1HQ 23 April 2013 RRN: 8127-7434-0700-7717-7926

# About this document

The Energy Performance Certificate for this dwelling was produced following an energy assessment undertaken by a qualified assessor, accredited by NES. You can get contact details of the accreditation scheme at www.nesltd.co.uk, together with details of their procedures for confirming authenticity of a certificate and for making a complaint. A copy of this EPC has been lodged on a national register. It will be publicly available and some of the underlying data may be shared with others for compliance and marketing of relevant energy efficiency information. The Government may use some of this data for research or statistical purposes. Green Deal financial details that are obtained by the Government for these purposes will <u>not</u> be disclosed to non-authorised recipients. The current property owner and/or tenant may opt out of having their information shared for marketing purposes.

Assessor's accreditation number:	NHER004019
Assessor's name:	Mr Mark Howson
Phone number:	01525 895135
E-mail address:	technologycentre@vinciconstruction.co.uk
Related party disclosure:	No related party

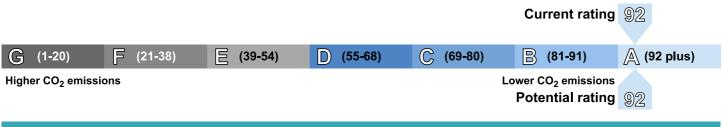
Further information about Energy Performance Certificates can be found under Frequently Asked Questions at **www.epcregister.com**.

# About the impact of buildings on the environment

One of the biggest contributors to global warming is carbon dioxide. The energy we use for heating, lighting and power in homes produces over a quarter of the UK's carbon dioxide emissions.

The average household causes about 6 tonnes of carbon dioxide every year. Based on this assessment, you home currently produces approximately 1.1 tonnes of carbon dioxide every year. You could reduce emissions by switching to renewable energy sources.

The environmental impact rating is a measure of a home's impact on the environment in terms of carbon dioxide  $(CO_2)$  emissions. The higher the rating the less impact it has on the environment.



# Your home's heat demand

This table shows the energy used for space and water heating by an average household in this property.

#### Heat demand

Space heating (kWh per year)	2,276
Water heating (kWh per year)	2,125